Miramac Metals....

PERFORMANCE MEETS STYLE METAL SIDING & ROOFING

HIGH PERFORMANCE STEEL SOLUTIONS

Miramac Metals manufactures low-maintenance steel roofing, siding, and fencing for residential, commercial, and agricultural applications. Safeguard your building with trusted products that deliver timeless design and long-term value.



WHY STEEL?

ENHANCED LOOK, REDUCED MAINTENANCE

Metal siding and roofing options can enhance the appearance of your exterior while offering long-lasting durability with minimal upkeep. Consider these benefits when making material decisions for your next project.





Wall Coverage


Concealed Fastener

Premium Colors

3/4"

10" LEGACY BOARD & BATT'N

A modern metal version of the classic board and batten style, this steel siding panel features a concealed fastener designed with strength in mind. Unique striations create a polished look while enhancing durability and ease of installation. Additionally, our stunning wood grain finishes blend the beauty of natural wood with the strength of steel. This panel is designed to impress and built to last.





PRODUCT HIGHLIGHTS

- Concealed fastener system
- Unique wood grain finishes
- Striations for enhanced durability
- Available in all premium colors
- Works well for: Siding, Walls, Wainscot Accents, Gable Accents

Cut to Length

Wall Coverage

Concealed Fastener


Premium Colors



10" BATT'N LOC

The 10" Batt'n Loc panel offers the classic wood board and batten style look without the maintenance or upkeep. Offered in all wood grain, rustic and textured matte finishes, this steel siding will add lasting curb appeal whether used on an entire wall, wainscot, or gable accent.

3/4"






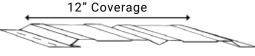
PRODUCT HIGHLIGHTS

- Low maintenance
- Available in wood grain, rustic and textured finishes
- Works well for: Siding, Wainscot Accents, Gable Accents, **Interior Applications**

DENALI PLANK

A contemporary alternative to lap siding with a concealed fastener and subtle ribs for a clean, flush look. This steel siding option is low maintenance and can be installed vertically or horizontally, offering the perfect custom look for any project.







12' Length



Premium Colors



PRODUCT HIGHLIGHTS

- Unique wood grain finishes
- Flush ribbed look
- Concealed fastener
- Installed vertically or horizontally
- Available in over 40 colors and styles
- Works well for: Siding, Walls, Accents

ELITE BOARD & BATT'N

Achieve the classic board and batten look with this more economical through fastened metal siding panel. Specifically manufactured in a low maintenance and user-friendly design, Elite Board & Batt'n panels have the versatility for use on both residential and light commercial projects. Offered in all premium and standard finishes, achieve the look of wood grains and rustic finishes without sacrificing durability.





34" Coverage

PRODUCT HIGHLIGHTS

- Unique wood grain finishes
 - Low maintenance
 - Installation friendly
- Residential and light commercial use
 - Sheathing optional, not required
- Available in wood grain and rustic finishes
- Works well for: Homes, Light Commercial, Garages, Barndominiums, Pole Barns







3/4"

Coverage

Concealed Fastener

GR80 SNAP LOCK

A high-quality, concealed fastener panel developed with strength in mind. Whether for roofing or siding, the unique interlocking design provides an attractive, clean finish with superior defense against the elements. This product offers an exceptional roofing option in all-weather environments. Available in a variety of premium and standard colors, and meeting typical industry standards, the Snap Lock panel offers a versatile and enhanced solution to a broad range of projects.





PRODUCT HIGHLIGHTS

- Enhanced protection
- Concealed fastener
- Notching available
- Superior defense against the elements
- Enhanced snow load capabilities
- Offered in 29 and 26 gauge
- Application in all-weather locations
- 29 gauge available in all premium colors

Cut to Length

Wall Coverage

Roof Coverage

Premium Colors

Works well for: Siding, Roofing, All-Weather Locations





The Designer panel offers a classic metal look, with the versatility to customize and fit the needs of any project. It can be installed both vertically and horizontally, is available in a broad variety of colors and textures, and is well-suited for both interior and exterior applications. Add a vibrant touch to your outdoor space or use it to create a striking feature wall. Easy to hose down and maintain, this panel offers both lasting durability and timeless style.





Classic metal look

32" Wall / 30" Roof Coverage

- Installed vertically and horizontally
 - Easy cleaning and maintenance
 - Sheathing optional, not required
- Available in over 40 colors and styles
- Works well for: Siding, Walls, Roofing


APEX

Cut to Length

Coverage

Affordable


Engineered to meet the same specifications as Tuff Rib, the APEX panel offers a more modern look. Strategically designed striations create a unique, one-of-a-kind profile suited for residential, commercial and agricultural applications that you won't find anywhere else. Manufactured in more than 40 colors and textures, this steel panel is well suited for both interior and exterior applications, and for both siding and roofing.











PRODUCT HIGHLIGHTS

- Meets same specifications as Tuff Rib
- Modern and versatile
- Sheathing optional, not required
- Available in over 40 colors and styles
- Works well for: Siding, Walls, Roofing, Accents

TUFF RIB

Tried and tested, the Tuff Rib panel is versatile and long lasting. It can be installed over wood, steel, or other solid substrates and offers limitless interior and exterior applications with its durable, easy to install, and lowmaintenance features. Explore our galleries further for both commercial and residential applications.



PRODUCT HIGHLIGHTS

- Durable and low-maintenance
- Suitable for residential, agricultural and commercial
- Available in over 40 colors and styles
 - Works well for: Siding, Walls, Roofing, Wainscot Accents



PBR

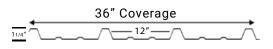
Cut to Length

Coverage

Affordable

Commonly used on pole buildings and other large or all-steel structures, the PBR panel is a durable, multi-use option. Enhanced structural properties allow this panel to span longer distances between purlins. Manufactured in thicker gauge material to allow for greater load capacity, this panel can be installed vertically or horizontally and offers an economic alternative to similar products.











PRODUCT HIGHLIGHTS

- Can accommodate longer spans between purlins
- Installed vertically and horizontally
- Enhanced load capacity
- Available in over 20 colors and styles
- Works well for: Roofing, Siding, Light Commercial Builidings, Agricultural Projects

CHECK OUT

OUR DESIGN GALLERY





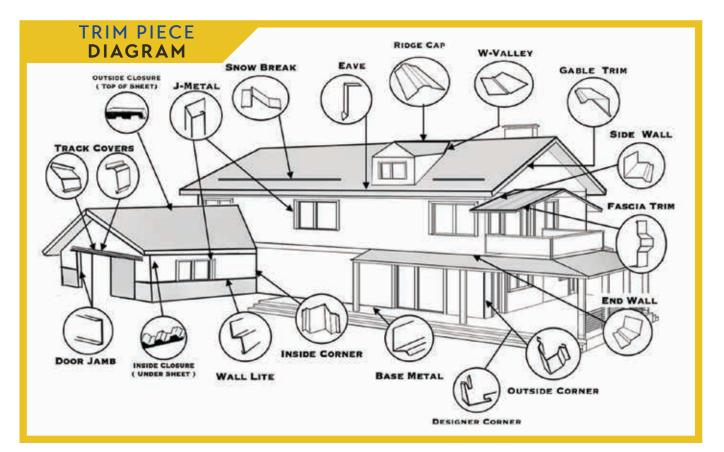
SOFFIT

Soffit maintenance can be one of the most tedious tasks, requiring work from below. Miramac's metal soffit solutions offer a low-maintenance alternative, available in a wide range of beautiful colors and finishes. More than just an aesthetic upgrade, steel soffit is a long-term investment. Miramac's soffit products provide superior framing protection and defense against pests while offering a durable, maintenance-free solution. Whether used as a standalone metal feature or as part of a complete package with metal siding and roofing, metal soffit is an essential addition to projects of all sizes.





COLOR AVAILABILITY															
Premium Colors	Wood Grains	Vintage Pinewood (38) Wooden Concrete (41) Natural Dark Wood (37)	•	•	•	•		•	•	•		•	•	•	
<u>s</u>	Brushed Metallic	Dark Gray Zinc (40)	ĕ	ĕ	ĕ	ĕ		ĕ	ĕ	ĕ		ĕ	ĕ	– –	1
Prem	Rustic	Corten Rust (36)	ě	ě	ě	ě		ě	ě	ě		ě	ě	•	1
		Corten Moss (39)	ě	ĕ	ĕ	ě		ě	ĕ	ĕ		ĕ	ĕ	ĕ	1
		Tile Red (34)	•	•	O	•		•	•	•		•	•		1
Textured Matte (Armor Tex)		Onyx Black (32)	•	Ó	ě	ě		Ó	ě	Ŏ		Ŏ	ě		1
		Graphite (30)	Ŏ	Ŏ	ě	ě		•	ĕ	Ŏ		Ŏ	ě		1
		Burnished Slate (29)	Ŏ	Ŏ	ĕ	ĕ		•	ĕ	Ŏ		ĕ	ĕ		1
		Blue Gray (33)	ě	ě	ě	ě		ě	ě	Ŏ		ě	ě		1
		White (1)	Ŏ	Ŏ	Ŏ	Ŏ	•	Ŏ	Ō	Ŏ	•	Ŏ	Ŏ		1
		Parchment (2)		•	•			•	•	•	•		•		1
		Hickory (3)		•	•			•	•	•	•		•		1
		Weathered Copper (4)		•	•	•	•	•	•	•	•		•		1
		Medium Brown (5)		•	•			•	•	•	•		•		1
		Dark Brown (6)		•	•	•	•	•	•	•	•		•		1
		Light Gray (7)		•	•	•	•	•	•	•	•		•		1
		Dark Gray (8)		•	•	•	•	•	•	•	•		•		1
		Sage Green (9)		•	•			•	•	•	•		•		1
		Dark Forest Green (10)		•	•	•	•	•	•	•	•		•		1
		Dark Blue (11)		•	•	•	•	•	•	•	•		•		1
Standard Colors		Red (12)		•	•	•	•	•	•	•	•		•		1
		Galvalume (13)		•	•	•	•	•	•	•	•		•	•	1
		Copper Penny (14)		Ŏ	ě	ě	ě	ě	ě	Ŏ	۰		ě	-	
		Stone (15)		•	•			•	•	•	•		•		1
		Black (16)		Ŏ	ě	•	•	ě	ě	Ŏ	•		ě		1
		Dark Green (17)		Ŏ	Ŏ			ě	Ŏ	Ŏ	•		ě		1
		A.S. Blue (18)		Ŏ	ě			•	ě	Ŏ	•		ě		1
		Bright Red (19)		ě	ě			ě	ě	Ŏ	-		ě		1
		Ivory (20)		•	•			•	•	•	•		•		1
		Light Stone (21)		•	•			•	•	•	•		•		1
		Sandstone (22)		Ō	•	•	•	•	•	•	•		•		1
		Ash Gray (23)		Ō	•	-	-	Ŏ	•	Ŏ	•		ě		
		Forest Green (24)		ě	ě			ě	ě	Ŏ			ě		
		Soft White (25)		•	•			•	•	•			•		1
		Galvanized		•				•	•	•					



PREMIUM & ARMOR TEX COLORS & COATINGS

WOOD GRAIN FINISHES

Authentic wood looks with enhanced durability



VINTAGE

PINEWOOD (38)



NATURAL DARK WOOD (37) WOODEN CONCRETE (41)



AGED CEDAR (42)



Digital images are not exact. Please request color samples for the most accurate depiction.

Premium and Armor Tex products are batch-sensitive and directional in nature. Miramac strongly advises against mixing batches. All products purchased with intention of matching should be purchased in the same order. Miramac will not be responsible for any materials that do no match in color or texture.

STANDARD COLORS & COATINGS

Miramac manufactures more than 25 pre-painted standard colors, offering smart value options to customize and meet the needs of any project.



Digital images are not exact. Please request color samples for the most accurate depiction.





SPOKANE

13906 N Newport Hwy Mead, WA 99021

(509) 466-1732

sales@miramac.com

TRI-CITIES

1699 E Ainsworth Ave Pasco, WA 99301

(509) 545-0170

pasco-sales@miramac.com